# MICHIGAN SOCIAL STUDIES OLYMPIAD XXXIV HANDBOOK



I count! You count!

Your family counts, too!

I count! You count!

Your neighbors count, too!

The Census counts people.

Make sure it counts you!

(from Everybody Counts! by the United States Census Bureau and Scholastic Inc., 2010)

#### 1790 Census

US Population: 3,929,214 Number of States: 13 Census Bureau Director: Thomas Jefferson Largest City: New York City, NY (pop. 33,131) Total cities with more than 10,000 people: 5 2010 Census

US Population: 308,745,538 Number of States: 50 Census Bureau Director: Robert Groves Largest City: New York City, NY (pop. 8,175,133) Total cities with more than 1 million people: 9

(from www.census.gov)

# Olympiad Theme: Census 2020

Article 1, Section 2 of the United States Constitution

The actual Enumeration shall be made within three Years after the first Meeting of the Congress of the United States, and within every subsequent Term of ten Years, in such Manner as they shall by Law direct.





# <u>Format Change for 2020</u> All Events to be Completed and Judged OFF-SITE

\*Quiz Bowl is the only on-site competition at the Macomb ISD in 2020.

For info visit www.mcssmi.org or email olympiad@mcssmi.org

# DEAR EDUCATOR

Welcome to the 34th annual Michigan Social Studies Olympiad! The Olympiad offers students the unique opportunity to creatively apply what they have been learning in their social studies classes. Michigan is the only state to offer this type of state-wide event. We appreciate your willingness to guide and support your students in their Olympiad projects.

Good luck exploring this year's theme, "<u>Census 2020</u>" and in your preparation for the 2020 Olympiad.

#### Adam Lincoln

President, Michigan Council for the Social Studies

### **SPONSORS**

Macomb Intermediate School District Michigan Council for the Social Studies

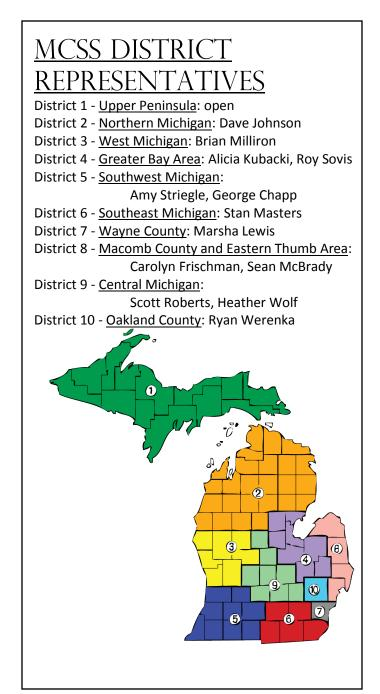
# COMMITTEE MEMBERS

- Sean McBrady, Chair Damien Buckley Nancy Domke Nate Domke
- Steve Domke Jeff Lopo Theresa Van Sickle

# MCSS OFFICERS

President – Adam Lincoln President-Elect – Dave Johnson Past President – Rebecca Bush Secretary – Roy Sovis Treasurer – Stan Masters NCSS Delegate At-Large – Evan Rokicki





### OLYMPIAD PERSONNEL

Heather Chase Derek D'Angelo Carolyn Frischman Molly Gale David Hales David Hornak Marsha Lewis Liz Lietz Gabi Likavec Amanda Lipare

Sara Loveridge Marty Mater Robert May Nese Nasif Lisa Rivard Scott Roberts Anthony Salciccioli Crosby Washburne III Annie Whitlock

# TABLE OF CONTENTS

Olympiad & MCSS Personnel	2
Timeline & Schedule	3
Registration & Event Information	4
Theme Information	5
Events by Category	6
Event Selection Form	7

### OFF-SITE EVENTS

Current Event Editorial Essay	9
Current Event Map	
Digital Photography	
Drama - Original Script	
Hand Puppets	
Historical TV Newscast	19
Investments	
Mapping Michigan's Past	
Marathon	24
Monologue – Historical	
Online Presentation	28
Photojournalism	
Poetry	32
Political Cartoon Journals	34
Posters	36
Primary Document Journal	
Quiltathon	40
Social Studies Song	42
Speakathon	
Take a Stand Essay	46
Theme Graphic Design	

### **ON-SITE EVENTS**

Social Studies Quiz Bowl	5	50
--------------------------	---	----



# OLYMPIAD TIMELINE

February 22, 2020	_Registration Deadline
March 21, 2020	_Event Selection Deadline
March 28, 2020	_Deadline for mailing off- site event materials
April 18, 2020	_Notification of winners to coaches AFTER 4/18
May 9, 2020	_Quiz Bowl (only onsite Event)

# <u>QUIZ BOWL SCHEDULE</u>

### MAY 9, 2020

7:30am	Elementary check-in
8:00am	Elementary QB
10:00am	Intermediate check-in
10:30am	Intermediate QB
1:00pm	Senior check-in
1:30pm	Senior QB

### RECENT CHANGES

- <u>ALL EVENTS in 2020 ARE OFF-SITE</u>, except the Quiz Bowl tournament. There will be no other on-site events as in past years. If you like or dislike this change, please email <u>Olympiad@mcssmi.org</u> with your opinion. We'd like to hear from you!
- There is no awards ceremony in 2020. Medals will be mailed to schools/districts. We encourage you to host a meaningful ceremony in your class or school for your winners.
- The three Quiz Bowl divisions will run at different times.
- Digital and emailed entries must still have Entry Forms submitted with them. Please scan the completed form and email as an attachment.
- Library Grand Prix and Stampathon will not be offered in 2020.

# **REGISTRATION & EVENT INFORMATION**

#### **Divisions**:

Elementary (3-5), Intermediate (6-8), High School (9-12).

#### Quiz Bowl Supervision:

At least one adult must accompany students from each school entered in the competition. Parents and visitors are invited to attend the Quiz Bowl tournament. There is no admission fee for spectators.

#### Rules:

The official rules for each event are to be found in this handbook, available online at mcssmi.org.

#### Snacks & Meals:

Snacks and meals are the responsibility of the participants. There are vending machines as well as coffee and hot chocolate at the Macomb ISD.

#### All (Off-site) Event Submissions:

All materials must be postmarked by the deadline and mailed or emailed to the judge listed in the current handbook. The awards will be mailed to schools/districts.

#### Awards:

Gold, Silver, and Bronze medals and Honorable Mention ribbons will be mailed to schools or districts for off-site winners. Award presentations for Quiz Bowl will take place on Olympiad day in the respective rooms where each match takes place.



#### **Registration**:

Online registration is preferred and available at www.mcssmi.org.

Mail-in registration forms must be postmarked by February 22, 2020.

Please mail registration form with check to:

MCSS ATTN: Rebecca Bush OAISD 13565 Port Sheldon St Holland, MI 49424

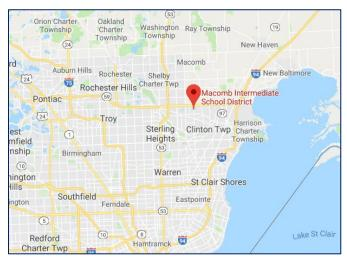
#### Questions:

Sean McBrady, Olympiad Committee (586) 228-3465 Olympiad@mcssmi.org

#### Directions to Quiz Bowl Site:

Macomb ISD 44001 Garfield Rd. Clinton Township, MI 48038

# The MISD is on Garfield Rd just south of Hall Rd and Macomb Community College (North Campus).



### THEME - CENSUS 2020

I count! You count! Your family counts, too! I count! You count! Your neighbors count, too! The Census counts people. Make sure it counts you!

(from Everybody Counts! by the United States Census Bureau and Scholastic Inc., 2010)

2020 is a census year, and everybody counts!

What's the census? Every 10 years, the government reports the number of people who live in the United States by conducting a count called the census. This count is required by the U.S. Constitution. Article 1, Section 2 of the United States Constitution:

### The actual fnumeration shall be made within three Years after the first Meeting of the Congress of the Vnited States, and within every subsequent Jerm of ten Years, in such Manner as they shall by faw direct.

There are over 340 million people living in the US and counting them all is a big job, so an entire government department called the Census Bureau was created to do this.

Are there more or fewer kids living in Michigan today than in the past? How does the government know where to build new fire stations? How many immigrants moved into Michigan last year? Where's the safest place to live with the fewest natural disasters (like tornados, earthquakes, and floods)?

These are all important questions we can answer with information from the U.S. Census.

The census also provides lots of interesting information about our country and people too. Where's the best state to live if you like roller coasters? Which areas in Michigan have the most pets in the families? How many people are predicted to live in the United States in 50 years from now?

2020 is a census year, so your Olympiad theme this year asks you to explore these types of questions in your Olympiad events. Good luck digging into the census! And good luck to all Olympiad participants!

For more information, email <u>Olympiad@mcssmi.org</u> or check our website <u>www.mcssmi.org</u>.

### OLYMPIAD EVENTS

There are two types of events: OFF-SITE (mailed or emailed submissions) and QUIZ BOWL (in person tournament). Students may participate in as many OFF-SITE events as they wish.

#### OFF-SITE EVENTS

Off-site events need to be postmarked by the deadline and are judged prior to the On-site event. All Off-site entries are property of the MSSO and will not be returned.

- Current Event Editorial Essay
- Current Event Map
- Digital Photography
- Drama Original Script
- Hand Puppets
- Historical TV Newscast
- Investments

#### <u>ON-SITE EVENTS</u>

Social Studies Quiz Bowl

#### THEME RELATED EVENTS

- Current Events Editorial Essay
- Digital Photography
- Drama
- Hand Puppets
- Historical TV Newscast
- Mapping Michigan's Past

#### ELEMENTARY EVENTS (GRADES 3-5)

- Drama
- Hand Puppets
- Historical TV Newscast
- Mapping Michigan's Past
- Marathon

#### **INTERMEDIATE EVENTS (GRADES 6-8)**

- Current Events Editorial Essay
  - Current Events Map
  - Digital Photography
  - Drama
  - Hand Puppets
  - Historical TV Newscast
  - Investments

#### SENIOR EVENTS (GRADES 9-12)

- Current Events Editorial Essay
- Digital Photography
- Historical TV Newscast
- Investments
- Marathon
- Online Presentation

- Mapping Michigan's Past
- Marathon
- Monologue Historical
- Online Presentation
- Photojournalism
- Poetry
- Political Cartoon Journals

- Posters
- Primary Document Journal
- Quiltathon
- Social Studies Song
- Speakathon
- Take a Stand Essay
- Theme Graphic Design

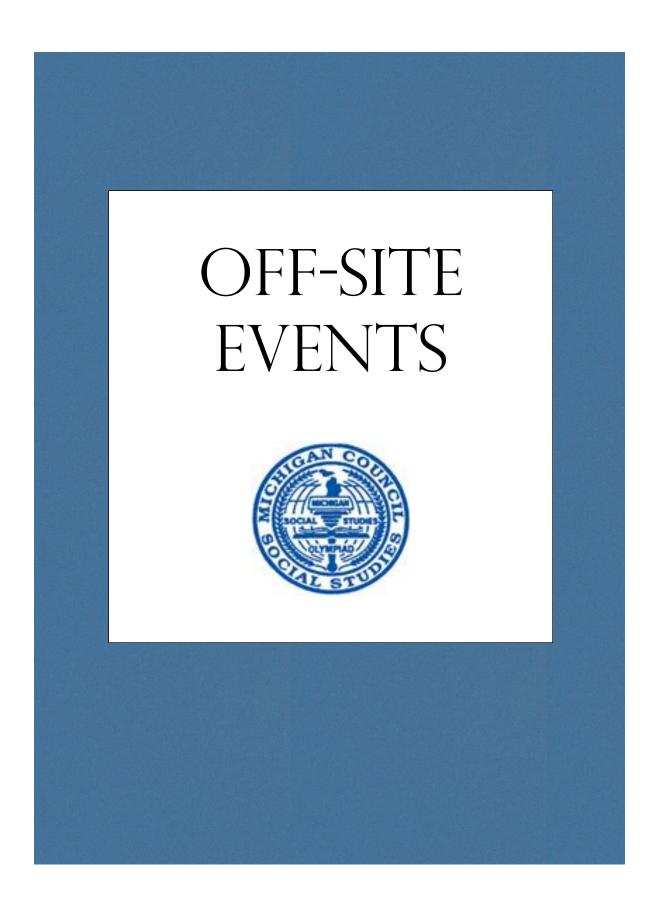
- Monologue Historical
- Online Presentation
- Photojournalism
- Poetry
- Posters
- Primary Document Journal
- Monologue
- Online Presentation
- Poetry
- Poster
- Primary Documents Journal
- Marathon
- Monologue
- Online Presentation
- Photojournalism
- Poetry
- Political Cartoons
- Poster
- Photojournalism
- Poetry
- Political Cartoons
- Poster
- Primary Documents Journal
- Social Studies Quiz Bowl

- QuiltathonSocial Studies Song
- Social Studie
- Speakathon
- Take a Stand Essay
- Theme Graphic Design
- Quiltathon
- Social Studies Quiz Bowl
- Social Studies Song
- Take a Stand Essay
- Primary Documents Journal
- Quiltathon
- Social Studies Quiz Bowl
- Social Studies Song
- Take a Stand Essay
- Theme Graphic Design
- Social Studies Song
- Speakathon
- Take a Stand Essay
- Theme Graphic Design

### OLYMPIAD EVENT SELECTION FORM

Event Selection deadline is **March 21, 2020**. There is an additional Entry Form required for Quiz Bowl. Please be sure to email or mail that form to the QB Coordinator in addition to submitting this form.

Teacher/Coach:		Complete online: ww	w.mcssmi.org
Phone:		Email scanned forms <u>olympiad@m</u>	
School:		Mail form to:	
School District:		Sean McBrad	y
Address:		Macomb ISD 44001 Garfiel Clinton Twp.,	
City:State	e: Zip:		1011 48038
Email Address:	Questions to: Sean McBrady (586) 228-3465		
Please select the events in which you will be participation box to the left of each event. Then write the number on the line to the right of each division you are enternumber of teams or student participants for each exparenthesis.	of students or teams ring. The maximum	olympiad@mcssmi	i.org
Example:	7		
🔀 Hand Puppets (3)	Div: Elementary ᆚ	_ Intermediate	
<ul> <li>Current Events Editorial Essay (6)</li> <li>Current Event Map and Presentation (5)</li> <li>Digital Photography (4)</li> <li>Drama – Original Script (# of teams)</li> </ul>	Div: Div: Div: Div: Elementary	Intermediate Intermediate Intermediate Intermediate	Senior Senior
<ul> <li>Hand Puppets (3)</li> <li>Historical TV Newscast (# of teams)</li> <li>Investments (5 per team)</li> <li>Mapping Michigan's Past (4)</li> </ul>	Div: Elementary Div: Elementary Div: Div: Elementary	Intermediate Intermediate	Senior Senior
<ul> <li>Marathon (minimum 10; max. 1 class)</li> <li>Monologue (4)</li> <li>Online Presentation (5)</li> </ul>	Div: Elementary Div: Elementary Div: Elementary	Intermediate Intermediate	Senior Senior
<ul> <li>Online Presentation (5)</li> <li>Photojournalism (4)</li> <li>Poetry (3)</li> <li>Political Cartoons (4)</li> </ul>	Div: Elementary Div: Div: Elementary Div:	Intermediate	Senior Senior Senior
<ul> <li>Poster – Artistic (2)</li> <li>Poster – Collage (2)</li> <li>Poster – Storyboard (2)</li> </ul>	Div: Elementary Div: Elementary Div: Elementary	Intermediate Intermediate	Senior Senior Senior
<ul><li>Primary Documents Journal (9)</li><li>Quiltathon (4)</li></ul>	Div: Elementary Div: Elementary	Intermediate Intermediate	Senior
<ul> <li>Quiz Bowl (2-10)</li> <li>Social Studies Song (4)</li> <li>Speakathon (5)</li> </ul>	Div:	Intermediate Intermediate	Senior Senior Senior
<ul><li>Take A Stand Essay (3)</li><li>Theme Graphic Design (3)</li></ul>	Div: Elementary Div:	_ Intermediate Intermediate/Senior _	Senior



### CURRENT EVENT EDITORIAL ESSAY

#### Divisions: Intermediate (6-8) and Senior (9-12)

#### **Objective:**

Traditionally, the most influential print editorial pages in the United States have been found in the *New York Times, Wall Street Journal, Time*, and *Washington Post*. More recently, due to people increasingly obtaining current events information from social media platforms, outlets like *Huffington Post*, *The Guardian, NPR, BBC*, and *Politico* have also become mainstream sources of editorial information. Editorial pages are used for purposes of expressing a media brand's political leanings, spurring discussion, inciting debate, and allowing readers and prominent figures to express their opinions. Many newspapers have traditionally attempted to keep their editorial pages "balanced," in that they publish competing perspectives in comparable amounts, but some of the most prominent editorial pages have developed reputations for presenting more conservative or more liberal stances. Editorial articles are some of the most controversial and most highly circulated news pieces that appear in written media. They have sparked dialogue and helped to formulate public opinion on major public issues. However, too many students are unaware or unconcerned with this section of the newspaper until they reach post-secondary education or jobs after graduation. The objective of this event is to provide students with exposure to editorials and the process of creating an editorial essay.

#### Overview:

This event is an opportunity for students to write an opinion editorial, in a news media format, based on a current event. The editorial must take the form of a short essay, based on an event or events that have been relatively prominent in news media within the past year. Students will use a mix of analytical, critical, and persuasive arguments to promote a specific point of view.

#### Format:

Students are to produce a written news editorial that expresses a specific point of view on a current event from the past year. Unlike a traditional news piece or informative essay, the purpose of an editorial is to take a biased stand on an issue. The student author must use sources to support any facts presented to justify the perspective taken in the essay. Prior to writing their first draft, students are advised to explore several editorials from the editorial pages of the *New York Times, Wall Street Journal*, and *Washington Post*, or other national and/or local text news sources.

- Only three (3) written essays per school per division may be submitted. Submitted essays will not be returned.
- One (1) copy of the original essay is to be submitted electronically to the judge.
- Only Coaches may contact the judge for information.
- The top three (3) finalists of each division will be invited to attend the Olympiad to receive their award.

#### Scoring Standards (all divisions):

- 1. Central theme of editorial must be a reasonably prominent current event from the past year.
- 2. Editorial must take a clear and developed stance on an opinion pertaining to the current event.
- 3. At least three (3) written news pieces must be used as sources for facts presented in the essay. The student may use any amount of other types of credible sources s/he deems necessary.
- 4. There must be a title at the top of the first page of the body of the editorial.
- 5. The essay must be typed in 11 or larger font, using Times New Roman, Ariel, or Calibri font. However, there are no length requirements for the body of the editorial.
- 6. A separate bibliography page, listing the source of all factual information, must be attached to the end of the editorial. References on the bibliography page must be formatted to contain all pertinent information and appear professional. Attach a pdf copy of each written news piece used as a source of information (see standard 3, above).

#### Submit entry to:

Nese Nasif (<u>nnasif@uwlax.edu</u>) Coaches may email for a postal address if they prefer to submit a physical copy.

### CURRENT EVENT EDITORIAL ESSAY - ENTRY FORM

Please complete ALL PARTS of this form or include all the same information on a separate cover page in your essay document. Please PRINT OR TYPE ONLY.

ENT	RY INFORMATION
	Please check the division you are entering:
	Student Name:
	Home Address:
	City: State: MI Zip:
	Phone: Grade:
	Teacher or Contact Person:
	School Name:
	Phone:E-mail:
	School Address:
	City:State: MI Zip:
	School District:
	Principal's Signature: Date:
PLEA	SE DO NOT WRITE BELOW THIS LINE.
MSSC	O OFFICIAL USE ONLY
	PLACE: $\Box 1^{st} \Box 2^{nd} \Box 3^{rd} \Box$ HONORABLE MENTION
	Submit entry to: Nese Nasif ( <u>nnasif@uwlax.edu</u> ) Coaches may email for a postal address if they prefer to submit a physical copy.

### CURRENT EVENT MAP

#### **Division: Intermediate (Grades 6-8)**

The Current Event Map event is intended to help develop students' knowledge of current events, their understanding about how geography influences current events, and their map making and presentation skills. Using a **video**, students must use a map to tell the story of any national or international events which have been in the news the past one to two years. The submission should be in the form of a video link (YouTube, Vimeo, etc.), emailed to the event coordinator. The competing students must do set-up. Adults cannot help in setup of any props or give any assistance to the student during the performance. Presentation must be memorized, no notes allowed.

#### The video presentation

- should include introduction of student and school making the presentation.
- should include a 2-3-minute explanation showing what happened, where it happened, what some of the causes of the event were, and what some of its consequences were.
- should be made without notes. Students should be aware of the importance of speaking clearly and looking at the audience (i.e., camera) The audience must hear every word that is said in the presentation.
- should include the student(s) demonstrating how the map explains the topic
- must include map(s) drawn by student and be at least 18" X 24" and not larger than 24" X 36". Commercially produced blank outline maps may NOT be used, however, more than one map may be included.
- must include title, scale, legend, direction, longitude, and latitude on all maps. The student MUST write captions and any text, before or during the video. Sources of information must be visible at the beginning or end of the presentation.
- may include pictures.
- may not exceed 5 minutes in length.

Coordinator: Marty Mater <u>mater1ml@cmich.edu</u>

#### JUDGES SCORECARD:

1. Map Content

Excellent	5
Superior	4
Very Good	3
Good	2
Average	1

- 2. Map Technique Excellent \_\_\_\_\_5 Superior \_\_\_\_\_4 Very Good \_\_\_\_\_3 Good \_\_\_\_\_2 Average \_\_\_\_\_1
- 3. Presentation Excellent \_\_\_\_\_5 Superior \_\_\_\_\_4 Very Good \_\_\_\_\_3 Good \_\_\_\_\_2 Average \_\_\_\_\_1

### <u>CURRENT EVENT MAP – ENTRY FORM</u>

Please complete ALL PARTS of this form or email same information to the judge with your submission. Please PRINT OR TYPE ONLY.

#### ENTRY INFORMATION

	Student Name:		
	Home Address:		
	City:	State: MI Zip:	
	Phone:	Grade:	
	Teacher or Contac	ct Person:	
	School Name:		
	Phone:	E-mail:	
	School Address:		
	City:	State: MI Zip:	
	School District:		
	urrent Event Map co Principal's Signatur NOT WRITE BELOW T	re: Date:	
MSSO OFFIC	IAL USE ONLY		
COD	E:		
		3 <sup>rd</sup> OHONORABLE MENTION	
		Coordinator: Marty Mater <u>mater1ml@cmich.edu</u>	

### DIGITAL PHOTOGRAPHY

#### Division: Intermediate (6-8), Senior (9-12)

#### Guidelines

- Each student will submit an original digital photograph that represents the MSSO theme.
- Entries must be no larger than 8½" X 11", including any borders.
- The design must be computer generated on a white background.
- Each school may submit four (4) entries per division.
- All designs become the property of MSSO and may be used for further educational or marketing purposes.

#### **Requirements:**

- Complete the entry form and send to the address located at the bottom of the form by the deadline.
- Entries must be a photograph taken by the student after Labor Day of this Olympiad school year.
- Photographs must be submitted in both print format and digital format. Digital files may be submitted on CD/DVD/Flash drive in jpeg format. NO E-MAIL ENTRIES.
- Entries will be judged on the appropriate connection to the MSSO theme, quality and impact of photograph and composition.

#### **Scoring Guidelines:**

Score	Description	Connects to the MSSO Theme	Quality and Impact of Photograph
4	Meets all requirements	Effectively and completely connects to the MSSO Theme	Significant quality and Impact
3		Adequately connects to the MSSO Theme	Adequate quality and impact
2		Partially connects to the MSSO Theme	Incomplete quality and impact
1		Minimally connects to the MSSO Theme	Insignificant quality and impact
0	Missing some requirements	Does not connect to the MSSO Theme	Missing quality and impact

Submit entry to: David G. Hornak, Ed.D. 5780 West Holt Road Holt, Michigan 48842

Questions: (517) 694-5715

### DIGITAL PHOTOGRAPHY - ENTRY FORM

Teacher or Contact person must complete ALL PARTS of this form. PRINT OR TYPE ONLY. Digital Photography ONLY: Glue or tape one of the Information Cards to the back of the mat. Submit both Information Cards with application.

#### INFORMATION CARD:

	Please check the division yo	u are entering: 🛛 🗆 Ir	ntermediate	□ Senior	
	Student Name:				
	Home Address:				
	City:		State: N	II Zip:	
	Phone:	Age:	Grade:		
	Teacher or Contact Person:				
	School Name:		District:		
	Teacher Phone:	E-mail:			
	School Address:				
	City:	Stat	e: MI Zip:		
	I understand photographs subm MSSO and mav be used for furth		• • • •		
INFORM	ATION CARD:				
	Please check the division yo	u are entering: 🛛 🗆 Ir	ntermediate	□ Senior	
	Student Name:				
	Home Address:				
	City:		State: M	II Zip:	
	Phone:	Age:	Grade:		
	Teacher or Contact Person:				
	School Name:		District:		
	Teacher Phone:	E-mail:			
	School Address:				
	City:	Stat	e: MI Zip:		
	l understand photographs subm MSSO and mav be used for furth				
PLEASE DO	NOT WRITE BELOW THIS LINE	Ξ.			
MSSO OFFIC	CIAL USE ONLY			Submit entry	<b>y to:</b> d G. Hornak, Ed.D.
COD	DE:				West Holt Road
			Michigan 48842 694-5715		

### DR<u>AMA - ORIGINAL SCRIPT</u> Division: Elementary (3-5) and Intermediate (6-8)

The original script drama is now an off-site event. The submission should be a video link (YouTube, Vimeo, etc.), emailed to the event coordinator for each division.

The original script drama must be performed live in front of an audience (students, parents, etc.), and recorded continuously without editing (including set up). This recording can be in a classroom, auditorium, or any setting as long as the video is recorded in one continuous take from one camera position (no moving the video camera/device around). Groups will be disqualified if items 1 and 2 of the judge's scorecard are not followed. Decisions of the judges are final.

All props (including tables, chairs, etc.) must be provided by the participants. Only self-supported backdrops are allowed. Set-up is to be done by the student participants only. The number of props is limited to what the student participants can carry to the performing area in one trip. Notes can be used by a narrator (if one is included in the cast), but not by other performers. Set up must be recorded as part of the continuous recording and is included in the 10 minute time limit.

Update: With digital submissions, we are now able to accommodate more than one drama team per school.

Elementary Coordinator:

Sara Loveridge (586) 439-6400 sara.loveridge@fraserk12.org

Intermediate Coordinator: Scott Roberts sroberts16@hotmail.com

#### **JUDGES SCORECARD:**

- 1. Time limit: Not to exceed 10 minutes in length (including set-up time).
- 2. Participants: Three to ten student limit.
- 3. Drama must tie to theme Excellent \_\_\_\_\_5 Superior \_\_\_\_\_4 Very Good \_\_\_\_\_3 Good \_\_\_\_\_\_2 Average \_\_\_\_\_1 Doesn't tie to theme \_ 0
- 4. Use of props/costume (consider use of theme)
  - Excellent \_\_\_\_\_ Superior \_\_\_\_\_4 Very Good \_\_\_\_\_3
    - Good 2 Average 1
- 5. Delivery (eye contact, voice, body language)
  - Excellent \_\_\_\_\_5 Superior \_\_\_\_\_ 4 Very Good \_\_\_\_\_3 Good \_\_\_\_\_2 Average \_\_\_\_\_1
- 6. Content of drama (accuracy, creativity, and use of theme)

Excellent	5
Superior	4
Very Good	3
Good	2
Average	1

### DRAMA – ENTRY FORM

Please complete ALL PARTS of this form or email same information to the judge with your submission. Please PRINT OR TYPE ONLY.

entr	Y INFORMATION		
	Please check the d	ivision you are entering: 🗆 Elementary,	Intermediate
	Teacher Name:		
	Email:		Grade:
	School Address:		
	City:	State:	MI Zip:
	School District:		
	To the best of my knowled Drama competition.	ge the students in this class produced the	e submitted video for the
	Principal's Signatur	e:	Date:
PLEASI	E DO NOT WRITE BELOW T	HIS LINE.	
MSSO	OFFICIAL USE ONLY		
	CODE:		
		<sup>d</sup> OHONORABLE MENTION	
	PLACE: 1 1 2 2 3		
		Elementary Coordinator: Sara Loveridge (586) 439-6400 <u>sara.loveridge@fraserk12.org</u>	
		Intermediate Coordinator: Scott Roberts <u>sroberts16@hotmail.com</u>	

### HAND PUPPETS

#### Combined Division: Elementary/Intermediate (Grades 3-8)

Hand Puppets is now an off-site event. The performance must be recorded continuously without editing. The submission should be a video link (YouTube, Vimeo, etc.), emailed to the event coordinator.

Up to five puppets per school may be entered in this combined division event.

A hand puppet is a puppet that is manipulated by the use of one person's hand. The head must be constructed of paper-mache. (The paper-mache head may be constructed over various objects such as crushed newspaper, a light bulb, a balloon, etc.) Students may choose to construct any type of puppet that requires manipulation of head, arms and/or legs by the student (hand puppet, marionette, etc.).

All puppets must fulfill the following requirements:

- Puppets must be student constructed
- Puppet's head must be made out of paper-mache
- The body is to be made of cloth or any other appropriate material
- It must represent in appearance the character chosen
- It may be of any character of international, national, or state historical significance

Students must complete the following as part of their presentation:

- Provide a picture of the character represented by the puppet (this may be emailed to the coordinator as a separate attachment or showed in the video)
- Give a one to two minute (no longer) autobiography
- As part of the autobiography, make a connection between the character and the theme of the MSSO.

### JUDGES SCORECARD:

#### **Evaluation Area = # Points**

- 1. Physical Appearance of Puppets = 6
  - A. Met construction requirements
  - B. Looks like character chosen
  - C. Creativity/originality
- 2. Oral Autobiography of Character = 12
  - A. animation of character
  - B. voice inflection/ legibility
  - C. dramatic presence
  - D. facts about character including important events, contributions, etc.
  - E. connection to MSSO theme for the year
  - F. creativity in presentation such as props, music, sound effects, etc.
- Adherence to time limit (one to two minutes) = 2

TOTAL POINTS = 20

**Coordinator:** 

Marsha A. Lewis mlewis@mcssmi.org

### HAND PUPPETS - ENTRY FORM

Please complete ALL PARTS of this form or email same information to the judge with your submission. Please PRINT OR TYPE ONLY.

ENTRY INFORMATION		
Student Name:		
City:		State: MI Zip:
Phone:		Grade:
Teacher or Conta	ct Person:	
School Name:		
Phone:	E-mail:	
School Address:		
City:		State: MI_Zip:
School District:		
Principal's Signatu	ıre:	Date:
PLEASE DO NOT WRITE BELC	)W THIS LINE.	
MSSO OFFICIAL USE ONLY		
CODE:		
PLACE: 1 <sup>st</sup> 2 <sup>nd</sup> 3	3 <sup>rd</sup> DHONORABLE MEI	NTION
	Coordinator: Marsha A. Lev	vis

mlewis@mcssmi.org

# HISTORICAL TV NEWSCAST

#### All Divisions

- Each school may submit one TV Newscast per division via YouTube or other online video site (share the link).
- Students are to create, produce, and direct a 15-minute video for intermediate and senior divisions, and a 10-minute video for the elementary division.
- This video program is to simulate what a television newscast would have been in the past AND be related to MSSO Theme. (See YouTube clips of "Newscast from the Past" for examples.)
- Newscasts will be judged on the following elements: realism; organization; delivery; creativity in sets, props, costumes; graphics; maps and illustrations; historical accuracy; time limit (10 minutes in length, plus or minus 15 seconds for the elementary division; 15 minutes in length, plus or minus 15 seconds for intermediate and senior division.)
- YouTube or other link must be sent to the judge on or before the deadline.
- The top three finalists in each division will be invited to attend the Olympiad to receive their award.
- Notification to coaches regarding finalist selection will be emailed per the Olympiad timeline.

### Submit entry to:

David Hales 21107 Oxford Farmington Hills, MI 48336 (734) 334-1311 halesd@resa.net

Entry form on next page  $\rightarrow$ 

#### JUDGES SCORECARD:

1. Disqualification if the following rules are not followed:

- a. The emailed submission must have a completed copy of the entry form attached, found on the previous page.
- b. Events must focus on the theme and include news stories about turning points that pertain to Michigan, at least two reports of turning points from other parts of the U.S., and at least one brief story relating to Europe, Asia, Africa, and Latin America.
- c. Each broadcast must also contain two commercials: one product produced in the U.S. and the other imported.
- The video must be 10 minutes in length for elementary division;
   15 minutes in length for intermediate and senior divisions plus or minus 15 seconds.
- e. The students in your class must produce the video. Students must do the camera work and the editing themselves. (Teachers and parents must only advise.) Professional editing, cable studio or other adult "hands-on" work is prohibited.
- f. Principal of school submitting video must sign his/her name attesting to the rules regarding the production.
- 2. Newscast must tie to theme (realism, organization)

Excellent	5
Superior	4
Very Good	3
Good	2
Average	1
Not tied to theme	0

3. Use of props and/or costumes (consider use of theme)

Excellent	5
Superior	4
Very Good	3
Good	2
Average	1
<u> </u>	 ~

- 4. Delivery of newscast (eye contact, use of voice, body language need to be considered)
  - Excellent \_\_\_\_\_5 Superior \_\_\_\_\_4 Very Good 3

Good	2
Average	1

- 5. Content of newscast (accuracy, creativity, and use of theme)
  - Excellent 5
  - Superior \_\_\_\_\_4 Very Good \_\_\_\_\_3
  - Good \_\_\_\_\_2
  - Average \_\_\_\_\_\_1
- 6. Technical quality (use of titling, sound, graphics, transitions, timing and lighting)
  - Excellent 5
  - Superior \_\_\_\_\_4
  - Very Good \_\_\_\_\_3
  - Good 2 Average 1

### HISTORICAL TV NEWSCAST – ENTRY FORM

Please complete ALL PARTS of this form or email same information to the judge with your submission. Please PRINT OR TYPE ONLY.

#### ENTRY INFORMATION

	Please check the un	ision you are entering: 🗆 Elementary,	Intermediate,	□ Senior
	Student Name:			
	City:	State: N	VII Zip:	
	Phone:	Grade:		
	Teacher or Contact	Person:		
	School Name:			
	Phone:	E-mail:		
	School Address:			
		State: M		
	School District:			
	video for the Historical TV N Principal's Signature	ewscast competition.	Date:	
PLEA	SE DO NOT WRITE BELOW TH	IS LINE.		
MSS	O OFFICIAL USE ONLY			
MSS	O OFFICIAL USE ONLY CODE:			
MSS		HONORABLE MENTION		

### <u>INVESTMENTS</u> SPONSORED BY THE MICHIGAN COUNCIL ON ECONOMIC EDUCATION Division: Intermediate (6-8) and Senior (9-12)

Welcome to Michigan Social Studies Olympiad Stock Market challenge, sponsored by the Michigan Council on Economic Education! Can you prove yourself to be the savviest investor in our state? Student teams will be given \$100,000 to invest over the course of the 3-4 weeks in whatever stocks they think will lead the pack. The winners will be based on highest percentage gained in their division.



To play:

- Email Derek D'Angelo at derek@michiganecon.org with your interest in participating and include the information below.
- The judge will email everyone with the rules, procedures and official start date after the event selection deadline.

### <u>INVESTMENTS – ENTRY FORM</u>

ENTRY INFORMATION

#### Submit entry to:

Please submit your information via email to derek@michiganecon.org

Coach:	
Email:	
Phone Number:	
School Name:	
District Name:	
Division (Int. or Senior):	
Team Name:	
Student Participants:	
1	
2	
3	
4	
5	

### MAPPING MICHIGAN'S PAST

#### **Division: Elementary (Grades 3-5)**

What in Michigan's history has impacted America or its people? The Mapping Michigan's Past event is intended to help develop students' knowledge of Michigan history and geography, as well as their map making and presentation skills. For this event, students will design a map which tells a story about Michigan's past and its effect on America or its people (e.g., Where did indigenous people (Native Americans) settle? How important are Michigan's resources? Why did cities develop where they did? What did immigrants bring to Michigan?).

Maps should have a clear historical dimension, but topics dealing with modern history are acceptable. In creating a **video**, students will demonstrate using their map and make a statement about why the topic is important to people in Michigan today.

#### The video presentation

- should include introduction of student(s) and school making the presentation.
- should include a 2-3-minute explanation about the importance of the historic topic to the people of Michigan in the past and today.
- should include the student(s) demonstrating how the map explains the topic.
- should be made without notes. Students should be aware of the importance of speaking clearly and looking at the audience (camera). The viewers must hear every word that is said in the presentation.
- can use commercially produced blank outline maps, however students MUST write captions and any text, before or during the video. More than one map may be used.
- must show title and legend on each map. Sources of information must be visible at the beginning or end of the presentation.
- may include pictures.
- may not exceed 5 minutes.

NOTE: Two students can work together to design and create the video. Adults may assist in the actual recording of the video but cannot help in setup of any props or give any additional assistance to the students during the performance.

#### Entry form on next page $\rightarrow$

Coordinator: Marty Mater, <u>mater1ml@cmich.edu</u>

### JUDGES SCORECARD:

(15 POINT SCALE)

- 1. Map Content Excellent \_\_\_\_\_5 Superior \_\_\_\_\_4 Very Good \_\_\_\_\_3 Good \_\_\_\_\_2
- No Appropriate \_\_\_\_\_1 2. Map technique Excellent \_\_\_\_\_ 5 Superior \_\_\_\_ 4 Very Good \_\_\_\_\_3 Good\_\_\_ 2 No Appropriate 1 3. Presentation Excellent \_\_\_\_\_ 5 Superior 4 Very Good 3 Good \_\_\_\_\_ 2 No Appropriate 1

NOTE: Schools can submit a maximum of four (4) maps.

### MAPPING MICHIGAN'S PAST – ENTRY FORM

Please complete ALL PARTS of this form or email same information to the judge with your submission. Please PRINT OR TYPE ONLY.

#### ENTRY INFORMATION

	Student Name:			
	Teacher or Contac	ct Person:		
	School Name:			
	Phone:	E-mail:		
	School Address:			
	City:		State: MI Z	ip:
	School District:			
	he Mapping Michigan's P	dge the student produce ast competition. re:		
th	he Mapping Michigan's P Principal's Signatu DO NOT WRITE BELOW T	re:	Dat	e:
th PLEASE [	he Mapping Michigan's P Principal's Signatu DO NOT WRITE BELOW T	re:	Dat	e:
th PLEASE I VISSO OI	he Mapping Michigan's P Principal's Signatu DO NOT WRITE BELOW T PFFICIAL USE ONLY	THIS LINE.	Dat	e:

# MARATHON: A CITIZEN INVOLVEMENT PROJECT

#### All Divisions

The Marathon event will provide an entire class (or a minimum of 10 students from one class, or school-sponsored organization), the opportunity to organize and participate in an original philanthropic, long-term social studies project. The goal is for students to plan, conduct research, and carry out a service-learning project that uses their time, talent, and treasure to better their world. Being involved, contributing citizens is the essence of social studies. It is the hope that this event will encourage students to learn about their role in community, take a step toward addressing an issue, and GET INVOLVED!

#### **RULES:**

- A. A team will consist of at least 10 students. Every school can submit one entry.
- B. This project will need to have the approval of the school principal. This signature needs to be on the entry form.
- C. Students are encouraged to use resources and project ideas from the Learning to Give website. Here are some good places to get started:
  - Get Started: [https://www.learningtogive.org/get-started] List of 10 Ways • to Get Started, #9 is a set of great 3-minute introductory videos
  - Issue Areas: [https://www.learningtogive.org/teach/issue-areas] Browse this page with links to issues kids care about and explore the toolkits that guide practice, including lessons, background, project ideas, and community and online resources.
  - Under the "Get Started" dropdown menu are three pages with good team • building and service-learning skills: Build Community [https://www.learningtogive.org/get-started/build-community], Develop Skills and Knowledge [https://www.learningtogive.org/get-started/developskills-and-knowledge], and Take Action [https://www.learningtogive.org/get-started/take-action].
  - Projects are not limited to this resource, but it is encouraged that teachers • point students to this site for structure and inspiration. The Trending [https://www.learningtogive.org/news] section has lots of stories and articles for ideas.
- D. Projects must be at least six weeks in length, in order to encourage thoughtful citizen involvement and philanthropy over time. Planning, meetings, and logistics are included in this timeframe.
- E. Evidence must be provided about the project. This includes photographs, student testimonies, testimonies of people who were helped, videos, social media posts and artifacts.
- In addition to the aforementioned evidence above, there must be a written F. submission that answers this question: "How did we utilize our time, talents, and treasure to better the world"? It is encouraged that both students and instructors reflect and answer this question. This writing can be traditional, or in a digital format.
- G. Completed projects must be postmarked or emailed to Anthony Salciccioli at anthonysalciccioli@gmail.com or mailed to the address below by the Olympiad deadline.

#### Submit entry to:

MSSO Marathon Competition Anthony Salciccioli 20155 Middlebelt Rd Livonia, MI 48152

#### AWARDS:

- The winning class will receive a plaque for their school. •
- Each winning student will receive a certificate of participation.
- NOTE: All entries become property of MSSO and will not be returned.

#### JUDGES SCORECARD:

This CANNOT be an existing project at your school that was organized prior to Labor Day of the Olympiad school year and must be certified as such. It must be a project CREATED by teachers, students, together with other organizations.

1. Level of participation from each student. Is there evidence that project was student-driven and that all children were involved in the outcome?

Excellent	9-10
Superior	7-8
Very Good	5-6
Good	3-4
Average	1-2

Average	±	z
Not Evident	0	)

2. Impact on the community. How was the need demonstrated and the action shown to have an impact on the community? How was the issue addressed by the

e actions of the students?	
Excellent	<u>    9</u> -10
Superior	7-8
Very Good	<u>    5-6</u>
Good	3-4
Average	1-2
Not Evident	_0

3. Evidence. What was the quality of the

evidence provided and writing prompts? Excellent 9-10

- Superior \_\_\_\_\_ 7-8
- Very Good \_\_\_\_\_ 5-6 Good 3-4
- Average \_\_\_\_\_ 1-2
- Not Evident \_\_\_\_ 0



### MARATHON – ENTRY FORM

Please print or type and submit with your submission.

#### ENTRY INFORMATION

	Please check the div	ision you are entering: 🗆 Elementary,	🗆 Intermediate,	□ Senior
	Teacher/Coach Nam	ne:		_
	Phone:	Grade:		_
:	School Name:			_
	Phone:	E-mail:		_
:	School Address:			_
	City:	State: M	ЛI Zip:	_
	School District:			_
 SE DO NO O OFFICIAI	T WRITE BELOW THI	S LINE.	Date:	
PLACE:	$\Box 1^{st} \Box 2^{nd} \Box 3^{rd}$	□ HONORABLE MENTION		
		Submit entry to:		
		anthonysalciccioli@gmail.com		
		or		
		MSSO Marathon Competition Anthony Salciccioli 20155 Middlebelt Rd Livonia, MI 48152		

### MONOLOGUE - HISTORICAL

#### Division: Elementary (3-5) and Intermediate (6-8)

The Monologue is now an off-site event. The submission should be a video link (YouTube, Vimeo, etc.), emailed to the event coordinator. The monologue must be performed in front of an audience (students, parents, etc.), and recorded continuously without editing. This recording can be made at home, in a class, or any setting as long as there is an audience and the video is recorded in one continuous take from one camera position.

A Historical monologue is a long speech spoken by only one actor (usually in a play or movie). The speech content and tone must fit the time period and part of the world of the character. Monologues should be focused on one central point, and not simply an autobiographical speech.

- Monologues will be performed at the Michigan Social Studies Olympiad (MSSO) event location.
- Only four (4) monologues per school per division may be entered in the MSSO.
- Schools are encouraged to have their own competition and select the monologues for the Olympiad.
- Fictional characters are not acceptable.
- The competing students must do set-up. Adults cannot help in setup of any props or give any assistance to the student during the performance.
- Presentation must be memorized, no notes allowed.

#### JUDGES SCORECARD:

1. Monologue must be 2-3 minutes in length (including set-up time). The competing students must do set-up. Adults cannot help in setup of props or give any assistance to the student during the performance. 2 to 3 minutes \_\_\_\_\_ ≤ 15 s. over/under \_\_\_\_\_ 4 16-30 s. over/under \_\_\_\_\_3 31-45 s. over/under \_\_\_\_\_2 46-60 s. over/under \_\_\_\_\_ 1 61 + sec. over/under 0 2. Monologue must tie to MSSO theme Excellent \_\_\_\_\_ Superior \_\_\_\_\_4 Very Good \_\_\_\_\_ Good \_\_\_\_\_2 Average \_\_\_\_\_1 Doesn't tie to theme \_\_\_\_

3. Use of props	
Excellent5	
Superior4	
Very Good3	
Good2	
Average1	
No Props0	
4. Use of costume appropriate to	
monologue	
Excellent5	
Superior4	
Very Good3	
Good2	
Average1	
No Costume0	
5. Eye contact (presentation must	
be memorized, no notes allowed)	
Excellent5	
Superior4	
Very Good3	
Good2	
Average1	
Used notes0	

Excellent5Superior4Very Good3Good2Average17. Body languageExcellent5Superior4Very Good3Good2Average18. Historical accuracyExcellent5Superior4Very Good3Good2Average19. Originality in presentationExcellent5Superior4	6. Use of voice	
Superior4Very Good3Good2Average17. Body languageExcellent5Superior4Very Good3Good2Average18. Historical accuracyExcellent5Superior4Very Good3Good2Average19. Originality in presentationExcellent5Superior4	Excellent	_5
Very Good3Good2Average17. Body languageExcellent5Superior4Very Good3Good2Average18. Historical accuracyExcellent5Superior4Very Good3Good2Average19. Originality in presentationExcellent5Superior4		4
Average17. Body languageExcellentExcellent5Superior4Very Good3Good2Average18. Historical accuracyExcellentExcellent5Superior4Very Good3Good2Average19. Originality in presentation5Excellent5Superior4	Very Good	3
Average17. Body languageExcellentExcellent5Superior4Very Good3Good2Average18. Historical accuracyExcellentExcellent5Superior4Very Good3Good2Average19. Originality in presentation5Excellent5Superior4	Good	2
Excellent5Superior4Very Good3Good2Average18. Historical accuracyExcellent5Superior4Very Good3Good2Average19. Originality in presentationExcellent5Superior4		
Superior4Very Good3Good2Average18. Historical accuracyExcellentExcellent5Superior4Very Good3Good2Average19. Originality in presentation5Excellent5Superior4	7. Body language	
Very Good3Good2Average18. Historical accuracyExcellent5Superior4Very Good3Good2Average19. Originality in presentationExcellent5Superior4	Excellent	5
Good2Average18. Historical accuracyExcellentSuperior4Very Good3Good2Average19. Originality in presentationExcellent5Superior4		4
Average18. Historical accuracyExcellentSuperior4Very Good3Good2Average19. Originality in presentationExcellent5Superior4	Very Good	_3
8. Historical accuracy Excellent5 Superior4 Very Good3 Good2 Average1 9. Originality in presentation Excellent5 Superior4	Good	_2
Excellent5Superior4Very Good3Good2Average19. Originality in presentationExcellent5Superior4	Average	1
Superior4Very Good3Good2Average19. Originality in presentationExcellent5Superior4	8. Historical accuracy	
Superior4Very Good3Good2Average19. Originality in presentationExcellent5Superior4	Excellent	5
Good2Average19. Originality in presentationExcellent5Superior4		4
Average19. Originality in presentationExcellent5Superior4	Very Good	3
Average19. Originality in presentationExcellent5Superior4	Good	2
Excellent5 Superior4		1
Superior4	9. Originality in presentation	
	Excellent	5
Very Good3		_3
Good2	Good	
Average1		_1

#### **Coordinator:**

Carolyn Frischman CAROLYN.FRISCHMAN@uticak12.org

### <u>MONOLOGUE – ENTRY FORM</u>

Please complete ALL PARTS of this form or email same information to the judge with your submission. Please PRINT OR TYPE ONLY.

	Student Name:	
	Home Address:	
	City:	State: MI Zip:
	Phone:	Grade:
	Teacher or Contact Perso	n:
	School Name:	
	Phone:	E-mail:
	School Address:	
	School District:	State: MI_Zip: student produced the submitted presentation for the
	School District: he best of my knowledge the nologue competition.	
Mor	School District: he best of my knowledge the nologue competition.	student produced the submitted presentation for the Date:
Mor EASE DO	School District: he best of my knowledge the hologue competition. Principal's Signature:	student produced the submitted presentation for the Date:
Mor EASE DO	School District: he best of my knowledge the hologue competition. Principal's Signature: NOT WRITE BELOW THIS LIN	student produced the submitted presentation for the Date:

Coordinator: Carolyn Frischman CAROLYN.FRISCHMAN@uticak12.org

# ONLINE PRESENTATIONS

#### All Divisions

<u>Guidelines</u>: Online presentations are tools that provide visuals, sounds, and words that increase people's understanding of a subject. This event entails having students creating digital presentations from the following options, based on this year's theme. Students can choose from the following options below and it is encouraged that they try a format new to them!

- PowerPoint	- Prezi	- Slide Share
- Haiku Deck	- Powtoon	- Emaze
- Adobe Spark	- Kizoa	- Thinglink
- Glogster	- Creaza	- Pixton
- Photo Peach	- Voki	- Vectr

#### Whatever type of presentation is chosen, it is essential that the presentation can be opened with a sharable link sent to the judge.

- This is an individual event and entries must contain a title that states your name, grade level, school and title of your presentation.
- Only three entries per school, per division will be accepted.
- Entries have the possibility of being shared and displayed in a public forum or website.
   Winning presentations will be shown publicly.
- There will be a gold, silver, and bronze medal awarded in all divisions.
- Winners will be invited to attend the Olympiad to receive their awards.
- Completed online presentations need to be emailed to the judge by midnight of the Olympiad deadline.
- Verification replies will be sent back soon after presentations are received.
- If there are any issues please <u>TEXT</u> the judge at 248.719.3273.

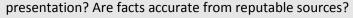
Entry form on next page  $\rightarrow$ 


#### Submit entry to:

Anthony Salciccioli anthonysalciccioli@gmail.com (248) 719-3273

#### JUDGES SCORECARD:

 Historical Content- Content will be judged on how clearly the presentation teaches about the topic. Is it original work or derivative (Over-reliance on cutting and pasting)? Is there evidence of reasoned thought in the





2. Use of visuals- How well do your visuals provide reinforcement and understanding of the topic and theme? Are they engaging?

	•	~ ~	-	
Excellent				_5
Superior				_4
Very Good				_3
Good				_2
Average				1

 Creativity- How well did you utilize the various creative tools that your presentation software provided in order to make your presentation unique and interesting? Show your full capabilities in being creative and utilizing technology.

Excellent	5
Superior	4
Very Good	3
Good	2
Average	1

4. Thoroughness- Does your presentation adequately cover the scope of your topic? Attempt to find an appropriate scale that includes the right amount of detail.

Excellent	_5
Superior	_4
Very Good	_3
Good	2
Average	_1
	Superior Very Good Good

5. Citations - Presentations must contain a portion within them that provides source citations for content and visuals. Intermediate and Senior Division citations must be consistent in either MLA or APA styles. Elementary citations may contain website URLs or title and author information. Uncited presentations may not be considered for medals.

Excellent	5
Superior	4
Very Good	3
Good	2
Average	1

### ONLINE PRESENTATIONS - ENTRY FORM

Please email presentation or link to <u>anthonysalciccioli@gmail.com</u>. Emails must include a copy of this entry form to be considered. PLEASE PRINT OR TYPE.

#### ENTRY INFORMATION

	Please check the division you are entering: $\Box$ Elementary, $\Box$ Intermediate, $\Box$ Sector Sec	enior
	Student Name:	
	Home Address:	
	City: State: MI Zip:	
	Phone: Grade:	
	Teacher or Contact Person:	
	School Name:	
	Phone:E-mail:	
	School Address:	
	City:State: MI Zip:	
	School District:	
	equirements, if at all. Principal's Signature: Date:	
PLEASE DO NO	IOT WRITE BELOW THIS LINE.	
MSSO OFFICIA	AL USE ONLY	
CODE:	:	
PLACE	E: $\Box 1^{st} \Box 2^{nd} \Box 3^{rd} \Box$ HONORABLE MENTION	
	Submit entry to: Anthony Salciccioli <u>anthonysalciccioli@gmail.com</u> (248) 719-3273	

### **PHOTOJOURNALISM**

#### Division: Intermediate (6-8) and Senior (9-12)

This event is a wonderful opportunity for the entrant to explore photography and to sharpen writing skills.

FORMAT:

- Mount 5-10 photographs and up to 300 typed words on the front of a 24 x 36 inch sturdy poster board. A foam core board is a good choice. (Use rubber cement glue to survive shipping.)
- For further information contact

#### PHOTOS:

Select entrant's own 4x6 inch color or black and white photos printed on photographic paper. Use no over-exposed, under-exposed or out of focus shots. Describe photos in captions or in the body of writing accurately (e.g., "1902 Wizbang", or "depicting, recreating or symbolizing the discovery of fire." Not "a photo of the discovery."). Narrow the subject and focus on photo opportunities that support the theme. Arrange the photos in a logical way and copy/decorate as desired. Keep in mind that nothing should distract from the photos.

#### WRITTEN MATTER:

- Be aware of the difference between reporting fact and opinion and how to support each. Resist the
  impulse to inject personal feeling unless fully supported with data. Use research other than the
  computer to retain richer, deeper detail. Personal resources such as clubs, activities and family are
  good options as supplemental research. Correctly identify personal resources when quoting another
  source. Consider what your entry might look like if your title and copy were arranged as if printed in a
  publication such as a news article, magazine article, brochure, pamphlet or newsletter. Captions should
  be brief, the same size type as the copy; and should not repeat the data in the copy. Revise and edit
  out ideas that do not accurately reflect theme. Proofread copy for spelling, grammar, and sentence
  structure.
- Entrant's name, school, division and theme should be typed under the Title/Headline on the poster front as well as on the entry form.
- Each school may submit three entries per division.

#### **REQUIREMENTS:**

- 1. Each entry must have the completed typed form found on the following page affixed to the back of the poster. Please follow the directions on the form. Do not laminate over the form.
- 2. Entries must be postmarked on or before the Olympiad deadline.
- 3. Entries will be judged on the basis of:
  - A. Appropriate use of theme
  - B. Quality of photographs
  - C. Content of writing
  - D. Creativity
- 4. Entries created by more than one individual will not be judged.

Submit entry to: Sean McBrady Macomb ISD 44001 Garfield Rd. Clinton Twp., MI 48038

### PHOTOJOURNALISM-ENTRY FORM

Teacher or Contact person only complete ALL PARTS of this form. PRINT OR TYPE ONLY. Fill out BOTH halves of this label for each student. **Special Instructions**: Glue or tape THIS HALF of the label to the BACK OF THE MAT. (The OTHER half will remain attached to this top half, but will not be glued or taped down.)

### INFORMATION CARD:

Division: 🗆 Intermediate	Senior			
Student Name:		Age:	Grade Level:	
Home Address:	City:		State: MI Zip Code:	
Name of School:	Scl	hool District	t:	
School Address:	City:		State: MI Zip Code:	
Coach Name:	Phone:		E-mail:	
I understand photographs and educational purposes or impos		property of N	MSSO and may be used for further	
Student Signature:		Da	ate:	
Coach Signature:		Da	ate:	
INFORMATION CAR Division:  Intermediate Student Name:	Senior	Age:	Grade Level:	
Home Address:	City:		State: MI Zip Code:	
Name of School:	Scl	hool District	t:	
School Address:	City:		State: MI Zip Code:	
Coach Name:	Phone:		E-mail:	
I understand photographs and essay/graphic design become(s) property of MSSO and may be used for further educational purposes or imposed on merchandise.				
Student Signature: _		Da	ate:	
Coach Signature:		Da	ate:	
	Submit entry to: Sean McBrady Macomb ISD 44001 Garfield Rd Clinton Twp., MI 4			

### POETRY

#### All Divisions

- Poetry entries must be typed, double spaced, minimum of 14 lines, maximum of 50 lines.
- Only three (3) pieces of poetry per school per division may be submitted. Each school is encouraged to have their own competition and select three pieces to be submitted to the Olympiad. Submitted poetry will not be returned.
- Poetry can be of any style, rhymed or unrhymed, structured or free verse.
- Poetry must be postmarked on or before the Olympiad deadline.
- Two (2) copies of the original poetry must be submitted.
- There is a rule against acrostic poems.
- The top three (3) finalists in each division will be invited to attend the Olympiad to receive their award.
- Notification to coaches regarding finalist selection will be emailed per Olympiad timeline.
- Question to Damien Buckley: (586)797-6431 or damien.buckley@uticak12.org
- Do not email entries/poems.

#### Submit entry to:

Damien Buckley 53083 Kentland Street Macomb, MI 48042

#### JUDGES SCORECARD:

- Poetry must be typed, double spaced, Times New Roman, 12 pt. font size, 14-50 lines in length, with a 1-inch margin. Two (2) copies of the entry cover page found on the following page must be attached to the front of two (2) copies of the entry form with a paper clip, no staples please. Contestant and school name must only appear on cover page. Do not send entries in plastic covers or folders. If above rules are not followed disqualification may occur.
- 2. Poetry must tie to theme

Excellent	5
Superior	4
Very Good	3
Good	2
Average	1

- 3. Poetry form (spelling, grammar) Excellent \_\_\_\_\_5 Superior \_\_\_\_\_4
  - Very Good \_\_\_\_\_3
  - Good 2 Average 1

4. Content of poetry (accuracy, creativity, and use of theme)

Excellent	5
Superior	4
Very Good	3
Good	2

Average \_\_\_\_\_1

### POETRY – ENTRY FORM

Please attach two (2) copies of this form to the front of two (2) copies of the entry. Only use a copy of this form as a cover page. Do not send entry in plastic cover or folder. PLEASE PRINT OR TYPE ONLY.

#### ENTRY INFORMATION

	Please check the division you are entering: $\Box$ Elementary, $\Box$ Intermediate,	□ Senior	
	Student Name:		
	Home Address:		
	City: State: MI Zip:		
	Phone: Grade:		
	Teacher or Contact Person:		
	School Name:		
	Phone:E-mail:		
	School Address:		
	City:State: MI Zip:		
	School District:		
	Principal's Signature: Date:		
PLEAS	SE DO NOT WRITE BELOW THIS LINE.		
MSSO	OFFICIAL USE ONLY		
PLACE: $\Box 1^{st} \Box 2^{nd} \Box 3^{rd} \Box$ HONORABLE MENTION			
	Submit entry to: Damien Buckley 53083 Kentland Street Macomb, MI 48042		

### POLITICAL CARTOON JOURNALS

#### Division: Intermediate (6-8) and Senior (9-12)

- Four (4) entries per school per division may be submitted.
- The purpose of the journal is to examine current issues which have an impact on our government, political parties, and local, state, national, and international issues. You will find political cartoons on the *editorial page* of a newspaper. The vast majority of the time you will find the editorial page near the back of the first section of the newspaper (with the exception of Sunday). Each cartoon entry should include:
  - 1. The date your cartoon appeared
  - 2. The newspaper, magazine, or website your cartoon appeared in
  - 3. The name of the political cartoonist
  - 4. A paragraph summary (4 sentence MINIMUM) of the cartoon (your educated interpretation)
  - 5. A copy of the cartoon itself
- All of this information, with the exception of the actual cartoon, is to be typed. While it's important that your journal be very neat or organized, **the interpretation of your cartoon is the key to your success!**
- When completed, your journal should contain 15 pages (one cartoon per page). Your journal entries are to be in **chronological order** from oldest to the most recent. Your choice of cartoons should be no older that Labor Day of the Olympiad school year. Your journal should include a cover page that shows some originality in the title and anything else you might want to include on it.
- Your journal will be divided into three sections with the third section (National) breaking down into three subsections.
  - I. State Local 2 cartoons (in chronological order)
  - II. International 1 cartoon
  - III. National 12 cartoons
    - a) Congress 4 cartoons (in chronological order)
    - b) Courts 2 cartoons (in chronological order)
    - c) Presidency 6 cartoons (in chronological order)
  - Each section (3) and subsection (3) should be separated by an "inside" title page with the section number and title on it.
  - Journals must be postmarked on or before the Olympiad deadline. All journals become property of MSSO and will not be returned.

Submit entry to: Steve Domke 8892 Marr Road Almont, MI 48003 <u>demrebel@netzero.com</u>

### POLITICAL CARTOON JOURNAL – ENTRY FORM

Please attach two (2) copies of the entry form to the front of each of the journal entries. Do not send entry in plastic cover or folder. PLEASE PRINT OR TYPE.

#### ENTRY INFORMATION

Please check the div	vision you are entering: 🗆 Elementary,	□ Intermediate, □ Senior
Student Name:		
Home Address:		
City:	State:	MI Zip:
Phone:	Grade:	
Teacher or Contact	Person:	
School Name:		
Phone:	E-mail:	
School Address:		
City:	State: N	II Zip:
School District:		
form requirements, if at all.	entry with minimal assistance in only th .	
Principal S Signature	·	Date
PLEASE DO NOT WRITE BELOW TH	IS LINE.	
MSSO OFFICIAL USE ONLY		
CODE:		
PLACE: $\Box 1^{st} \Box 2^{nd} \Box 3^{rd}$	□ HONORABLE MENTION	

### POSTERS

#### All Divisions

- There are three (3) categories within the poster event: Artistic, Collage, and Story Board (story in pictures). A school may enter one, two or all three of the poster categories. A maximum of two entries per category, per school, per division may be entered.
- Only those posters following the MSSO theme and poster rules will be judged.
- Posters sent in tubes will be disqualified. Use a flat box/art box for mailing.
- First, second, and third place winners may be selected from each of the three poster categories.

DESCRIPTION and REQUIREMENTS of poster categories:

- COLLAGE The background of this poster must be entirely covered with found objects (leaves, miniature toys, photographs, magazine pictures, etc.) or materials that tell a story that fit the Olympiad's current theme. Creativity in layout is very important. The depth of the poster cannot exceed one inch. (The materials used in the poster cannot stick out more than 1 inch from the face of the poster itself.)
- ARTISTIC POSTER Artistic interpretation of the Olympiad's designated theme through one, or a combination, of some of the following: painting, drawings, and use of a variety of material, photographs/pictures. PHOTOCOPIED material or photocopied pictures will be accepted as long as they are colored in and limited to three items or less. The poster must be titled. No caption and/or brief explanations permitted. Artistic merit and interpretation of the theme are scored equally.
- 3. STORY BOARD Magazine pictures, photocopied pictures (no more than three and must be colored or painted in), newspaper clippings, photographs, found objects such as leaves, miniature objects, beans, etc., which tell a story that fits this year's Olympiad's designated theme. NO PHOTOCOPYING of articles, stories, paragraphs from texts, encyclopedias, pamphlets, promotional blurbs, will be accepted. The poster must be titled and pictures, items, etc. are to be captioned with brief explanations (no more than 3 sentences per picture/item). The story line with appropriate pictures and/or items will make up 60% of the score. Story must flow from beginning to middle, and end.

#### POSTER RULES:

- 1. Each poster must have the completed form found on the following page AFFIXED TO THE BACK OF THE POSTER. PLEASE FOLLOW THE DIRECTIONS ON THE FORM. DO NOT LAMINATE OVER THE FORM.
- 2. Posters must be postmarked on or before the Olympiad deadline.
- 3. The following material may be used in making posters unless specifically prohibited in the category descriptions: manila paper, drawing paper, newsprint, poster board, oak tag, watercolor paper, illustration board, banner paper, glitter, tissue paper, crepe paper, magazine pictures, photocopied pictures colored or tinted in, newspaper clippings, poster paint, markers, water colors, colored drawing pencils, photographs, found objects.
- 4. ALL POSTERS BECOME THE PROPERTY OF MSSO AND WILL NOT BE RETURNED.
- 5. Two-dimensional work only is acceptable. Cloth and natural materials such as beans, rice, leaves, etc. cannot be more than 1" high on the face of the poster.
- 6. Poster can range in size from 14 X 22 inches to 22 X 28 inches for all divisions.
- 7. Poster will be judged in the appropriate use of theme and the creative expression of the content (message) of the designated theme. The student must write an explanation of the why he/she chose the category and media and how the poster connects to this year's theme.
- 8. Computer generated materials/graphics is strongly discouraged.
- 9. Posters designed and created by more than one individual are not judged.
- 10. Optional: You may send a self-addressed, stamped postcard to confirm receipt of poster.
- 11. The posters may need to be hung, do not use heavy items.
- 12. DO NOT USE ITEMS OF VALUE.
- 13. ATTACH EXPLANATION ON THE BACK OF THE POSTER: Type or print an EXPLANATION in the student's own words which states the reason he/she chose to interpret the theme in the way that they did and the connection the poster has to this year's theme. Posters without this explanation will not be judged.
- 14. Please sign your poster on the front in the bottom right hand corner. Entry form on next page  $\rightarrow$

# <u>POSTER – ENTRY FORM</u>

Teacher or Contact person only complete ALL PARTS of this form. PRINT OR TYPE ONLY. Fill out both Information Cards for each student. Adhere the top Information Card to the back of the mat. (The lower half of the Information Card will remain attached to this top half, but do not attach this portion to the project entry.) ATTACH EXPLANATION ON THE BACK OF THE POSTER: Type or print an EXPLANATION in the student's own words which states the reason why he/she chose to interpret the theme in the way that they did and the connection the poster has to this year's theme. Posters without this explanation will not be judged.

INFORMATION CARD:			
Category of Poster: Artistic,	•	-	
Div. of Poster:   Elementary,		□ Senior	
Student Name:		_Age:	_Grade Level:
Home Address:	City:		State: MI Zip Code:
Name of School:		_ School Distric	t:
School Address:	City:		State: MI Zip Code:
Coach Name:	Phone:		_E-mail:
I understand posters become point on merchandise.	property of MSSO and may be	e used for further	r educational purposes or imposed
Student Signature:		D	ate:
Coach Signature:		D	ate:
INFORMATION CARD: Category of Poster:  Artistic,	•	-	
Div. of Poster:   Elementary,			
Student Name:		Age:	Grade Level:
Home Address:	City:		State: MI Zip Code:
Name of School:		_ School Distric	t:
School Address:	City:		State: MI Zip Code:
Coach Name:	Phone:		_E-mail:
I understand posters become point on merchandise.	property of MSSO and may be	e used for further	r educational purposes or imposed
Student Signature:		D	ate:
Coach Signature: Date:		ate:	
	Submit entry to: Sean McBrady (MS Macomb ISD 44001 Garfield Rd. Clinton Twp., MI 48		

# PRIMARY DOCUMENT JOURNAL (PDJ)

#### All Divisions

- Only three (3) entries per division per school may be submitted.
- The purpose of the journal is for the student to analyze a historical event through the use of primary documents. The documents do not need to address the MSSO theme.
- Journals must be postmarked on or before the Olympiad deadline. All journals become the property of MSSO and will not be returned.

#### PDJ RULES:

- 1. Each journal will include the completed entry form as the first page.
- 2. Journals must be typed using Times New Roman at 12 pt. font protected by a clear folder.
- 3. Only four (4) documents will be used. These documents will be of four (4) different types. These types can include, but are not limited to letters, diaries, journals, receipts, speeches, laws, court cases, newspaper articles, other print materials, and photographs. (Send only copies of the documents.)
- 4. A map of the event will be included. The map does not need to be a primary document. The map should use an appropriate level (local, regional, national) that best represents the historical event.
- 5. The four (4) documents and the map need to be displayed on a poster board or bulletin board so that they show a connection to a common theme. An 8x10 photograph of this display will be included in the journal. **Do not send the display.**
- 6. Each document and map will be annotated using the following criteria:
  - a. Origin (author, date, source)
  - b. Purpose (reason for the creation of the document)
  - c. Value (to historians)
  - d. Limitation (to historians)
- 7. The journal will include a 1-2 page summary of how the documents are connected. The student will show an ability to analyze and synthesize the content of the documents.
- 8. The journal will follow the following format:
  - entry form
  - title page
  - display photograph
  - document #1
  - annotation #1
  - document #2
  - annotation #2
  - document #3
  - annotation #3
  - document #4
  - annotation #4
  - map
  - map annotation
  - summary

#### Submit entry to:

MSSO Primary Document Journal Mr. Robert May 5790 Lapeer Rd. Kimball, MI 48074 <u>rwmay57@hotmail.com</u>

# PRIMARY DOCUMENT JOURNAL (PDJ) - ENTRY FORM

Please place ONE (1) copy of this form as the first page of the Journal. Please complete ALL PARTS of this form. Please PRINT OR TYPE ONLY.

#### ENTRY INFORMATION

Please check the div	vision you are entering: 🗆 Elementary, 🛛 🗆	Intermediate, Senior
Student Name:		
Home Address:		
City:	State: MI	Zip:
Phone:	Grade:	
Teacher or Contact	Person:	
School Name:		
Phone:	E-mail:	
School Address:		
City:	State: MI Z	Zip:
School District:		
form requirements, if at all.	entry with minimal assistance in only them : Dat	
PLEASE DO NOT WRITE BELOW TH	IS LINE.	
MSSO OFFICIAL USE ONLY CODE:		
PLACE: 1 <sup>st</sup> 2 <sup>nd</sup> 3 <sup>rd</sup> HC	NORABLE MENTION	
	Submit entry to: MSSO Primary Document Journal Mr. Robert May 5790 Lapeer Rd. Kimball, MI 48074 <u>rwmay57@hotmail.com</u>	

# QUILTATHON

#### Division: Elementary (3-5), Intermediate (6-8)

- Historically, quilt making has been a practical activity, which values diversity and creative expression.
- Inherent in quilt making is the tradition of collaboration and sharing with many working together for the common good. The Quiltathon will provide students an opportunity to create a quilt block to be judged on its own merits with winning entries included in a quilt assembled for display at this year's Olympiad.
- Only FOUR quilt blocks per division, per school may be submitted.
- First, Second, and Third place winners will be selected along with honorable mentions. Notification emails will be sent to coaches after per the Olympiad timeline.

#### **REQUIREMENTS:**

- 1. The finished quilt square MUST measure 12 inches x 12 inches. Accuracy in cutting is essential to the success of the completed quilt. Blocks, which do not meet the size requirement, will be disqualified.
- 2. The foundation of the quilt block MUST be poster board, but the actual design may include the creative use of the following: fabric, photographs, artwork, decorative papers, embellishments, thread, or any other material which will enhance graphic appeal.
- 3. Quilt blocks may reflect any quilt type (patchwork, appliqué, or other quilting techniques). Only two dimensional work is acceptable. Items cannot be more than 1/2 inch high on the face or extend beyond 1/2 inch on the sides of the quilt block.
- 4. Quilt blocks will be judged on the creative interpretation of traditional quilt block patterns and the appropriate use of the designated MSSO theme.
- 5. Each quilt block must have the completed form found on the following page affixed to the back of the quilt block. Please follow directions on the form. DO NOT LAMINATE OVER THE FORM.
- 6. All quilt blocks become the property of MSSO and will not be returned.
- 7. Do not use items of sentimental or monetary value.
- 8. Quilt block entries must be postmarked on or before the Olympiad deadline.
- 9. Sources to consult: Quilting books and magazines (templates and quilt pattern ideas) and *Quilted Scrapbooks* by Memory Makers (Satellite Press, 2000).
- 10. ATTACH EXPLANATION: Type or print an EXPLANATION in the student's own words of why he/she chose to interpret the theme in the way that they did. Posters without this explanation will not be judged.

Submit entry to: MSSO QUILTATHLON Nancy Domke 8892 Marr Rd. Almont, MI 48003 (586) 489-2314 nancy.domke@gmail.com

# QUILTATHON - ENTRY FORM

Teacher or Contact person only complete ALL PARTS of this form. PRINT OR TYPE ONLY.

Complete both Information Cards and adhere the top portion to the back of the quilt block. Please leave the bottom Information Card on the same sheet. ATTACH EXPLANATION: Type or print an EXPLANATION in the student's own words of why he/she chose to interpret the theme in the way that they did.

## INFORMATION CARD:

Div:  Elementary Inter	mediate		
Student Name:		Age:	Grade Level:
Home Address:	City:		State: MI Zip Code:
Name of School:	S	School District:	
School Address:	City:		State: MI Zip Code:
Coach Name:	Phone:	E-	mail:
I understand entries become on merchandise.	property of MSSO and may be us	sed for further edu	icational purposes or imposed
Student Signature:		Date:	:
Coach Signature:		Date:	:
INFORMATION CARD	:		
Div: 🗆 Elementary 🛛 Intern	mediate		
Student Name:		Age:	Grade Level:
Home Address:	City:		State: MI Zip Code:
Name of School:	S	School District:	
School Address:	City:		State: MI Zip Code:
Coach Name:	Phone:	E-	mail:
I understand entries become on merchandise.	property of MSSO and may be us	sed for further edu	icational purposes or imposed
Student Signature:		Date:	
Coach Signature:		Date:	
	Submit entry to: MSSO QUILTATHLON Nancy Domke 8892 Marr Rd. Almont, MI 48003 (586) 489-2314 nancy.domke@gmail		

# SOCIAL STUDIES SONG

#### All Divisions

- This competition is now an off-site event. All students are will create a video of their performance.
- Two (2) song teams per school per division may be entered in the Olympiad. The song may be performed by individual students or by a single group of not more than four (4) students.
- Vocals may be accompanied by an instrument, drum machine, or background track.
- The written portion (lyrics) must be emailed along with a video link (YouTube, Vimeo, etc.) of the performance.
- Song lyrics must be clearly and accurately typed or printed. This includes proper spelling. (Poetic license is allowed in grammar, usage, punctuation and manuscript.)
- Song must relate to the MSSO theme.
- The written portion and the musical performance will be judged as one entry.
- Email a link (YouTube, Vimeo, etc. or other) of the performance and yrics by the off-site deadline to the coordinator.
- Complete the entry form and email it in with entry.

#### **Coordinator:**

Amanda Lipare amanda.lipare@uticak12.org

### JUDGES SCORECARD:

10	IDULD DOMECTIND.	
1.	Song must be 2-3 minutes long	
	2 to 3 minutes	5
	1 to 15 s. over/under	4
	16-30 s. over/under	3
	31-45 s. over/under	
	46-60 s. over/under	1
2.		
	Excellent	
	Superior	
	Very Good	3
	Good	
	Average	
	Doesn't tie to theme	
3.		
	Excellent	-
	Superior	
	Very Good	
	Good	2
	Average	
4.		
	Excellent	5
	Superior	
	Very Good	3
	Good	
	Average	
5.	Delivery (eye contact, use of voice	
	Excellent	
	Superior	
	Very Good	
	Good	
	Average	1
6.		e to song
	Excellent	
	Superior	4
	Very Good	3
	Good	2
	Average	1
7.	Accuracy and use of original mate	erials
	Excellent	5
	Superior	
	Very Good	
	Good	
	Average	1

The minimum number of points required to place in the Social Studies Song competition is 25. In addition, songs may be any style, and may be accompanied by instruments or a drum machines.

# SOCIAL STUDIES SONG - ENTRY FORM

## INFORMATION CARD:

Please ch	eck the division you are entering: $\Box$ Elemer	ntary, 🛛 Intermediate, 🖓 Senior
Student N	lame:	
Home Ad	dress:	
City:		State: MI Zip:
Phone:	Grade:	
Teacher o	r Contact Person:	
School Na	ime:	
Phone:	E-mail:	
School Ad	dress:	
City:		State: MI Zip:
School Dis	strict:	
	v knowledge SSO event entry with minimal assistance ir ts, if at all.	
Principal's	Signature:	Date:
Coach Sig	nature:	Date:

Coordinator: Amanda Lipare <u>amanda.lipare@uticak12.org</u>

## **SPEAKATHON**

### Senior Division (Grades 9-12)

- Students will give a 4 to 5 minute speech tied to the Olympiad theme.
- Each school may email only three student performance videos.
- Points based on length, theme, control and delivery will determine the winner. See rubric.

#### **Coordinator:**

Annie Whitlock awhitlock@mcssmi.org

JUE	DGES SCORECARD:
1.	Speech must be 4 to 5 minutes in length
	4 to 5 minutes5
	1 to 15 s. over/under4
	16-30 s. over/under3
	31-45 s. over/under2
	46-60 s. over/under1
2.	Content of speech reflects the MSSO theme
	Excellent5
	Superior4
	Very Good3
	Good2
	Average 1
	Doesn't tie to theme0
3.	Focus – how well your speech clearly introduces
	and communicates your ideas
	Excellent5
	Superior4
	Very Good3
	Good2
	Average1
4.	Organization – how well your ideas flow from
	the opening to the conclusion and how well you
	stay on topic throughout
	Excellent5
	Superior4
	Very Good3
	Good2
	Average1
5.	•
	sources, facts, and details as evidence
	Excellent5
	Superior4
	Very Good3
	Good2
c	Average1
6.	Language and Vocabulary – how effectively you
	express ideas using precise language appropriate
	for your audience and purpose Excellent5
7.	Average1 Presentation – how well your speech is
/.	presented, including eye contact, pronunciation,
	and awareness of audience
	Excellent5
	Superior4
	Very Good3
	Good2
	Average1
	······································

# <u>SPEAKATHON – ENTRY FORM</u>

## **INFORMATION CARD:**

Student Name:	
Home Address:	
City:	State: MI Zip:
Phone:	Grade:
Teacher or Contact Person:	
School Name:	
Phone:	E-mail:
School Address:	
City:	State: MI_Zip:
School District:	
	(student's name), wrote ry with minimal assistance in only theme comprehension
Principal's Signature:	Date:
Coach Signature:	Date:

**Coordinator:** Annie Whitlock awhitlock@mcssmi.org

# TAKE A STAND ESSAY

#### All Divisions

- Students are to produce a written essay that expresses a position on a current public issue related to the Olympiad theme and justify the position with reasoned arguments. A public issue is an unresolved question that requires resolution if people are to govern themselves. For example, "Should Michigan provide subsidies for wind farms"?
- Only three written essays per school per division may be submitted. Each school is encouraged to have their own competition and select three written essays to be submitted to the Olympiad.
- Essays must be emailed as a Word Doc or PDF attachment on or before the Olympiad deadline.
- The top 3 finalists of each division will be invited to attend the Olympiad to receive their award.
- Notification to coaches regarding finalist selection will be emailed per the Olympiad timeline.

JUDGES SCORECARD: (If rules are not followed, entry may be disqualified)

- Essay must be typed, double-spaced, Times New Roman 12 pt. font, with 1 inch margins, and page numbers. The length of the essay must be 1-2 pages for elementary, 2-3 pages for intermediate and 3-4 pages for senior division. A separate bibliography page is required for all divisions. A minimum of 3 various sources (books, internet, etc.) for elementary and intermediate divisions and a minimum of 5 various (books, internet, etc.) sources for senior division. For the senior division, sources must be cited within the essay as well. Please attach the entry cover page (found on the following page) to the front of the entry. Contestant and school name should appear only on the entry form used as a cover page. Essay title and page numbers should be on the top of all pages.
- 2. ELEMENTARY- The student has identified a local, state or national issue related to the Olympiad theme and has taken a stand on it. The student has provided at least 2 reasons for taking that position and has elaborated on those reasons using appropriate references. The student has explained why the position is preferable to a possible alternative position. The essay contains no mechanical, usage or grammatical errors that impede understanding. Essay title and page numbers must be on every page.
- 3. **INTERMEDIATE**: The student has identified a national or international public issue related to the Olympiad theme and has taken a stand on it. The student has provided at least 2 reasons for taking that position, both of which are persuasively elaborated using appropriate references. The student addresses an opposing view and explains why it is less defensible. The argument in the essay contains no mechanical, usage or grammatical errors, which impede understanding. Essay title and page numbers must be on every page.
- 4. **SENIOR**: The student composes an accurately informed essay about a current national or international public issue related to the Olympiad theme. The student clearly expresses a position on the issue. The student supports the position with at least 2 elaborated persuasive reasons and with a clear argument why the position advocated is preferable to at least one alternative position identified in the essay. The argument in the essay is so clear, coherent and without error as to merit publication. Sources must be cited within the essay. Also, there must be a title for the essay that appears on the top of every page along with page numbers.

Email entry to: Lisa Rivard <u>Subject</u>: MSSO Elementary Essay <u>Irivard@misd.net</u> Email entry to: Liz Lietz <u>Subject</u>: MSSO Intermediate Essay <u>elietz@misd.net</u>

Email entry to: Crosby Washburne <u>Subject</u>: MSSO Senior Essay crosbybw3@gmail.com

# TAKE A STAND ESSAY – ENTRY FORM

Please include a copy of this form or include all the same information on a separate cover page in your essay document. Please PRINT OR TYPE ONLY.

**NEW THIS YEAR**: Entries **must** be emailed as attachments.

#### ENTRY INFORMATION

Please check the divisi	ion you are entering: 🗆 Elementary,	□ Intermediate, □ Senior
Student Name:		
Home Address:		
City:	State: N	/I Zip:
Phone:	Grade:	
Teacher or Contact Pe	rson:	
School Name:		
Phone:	E-mail:	
School Address:		
	State: M	
	s htry with minimal assistance in only the	
Principal's Signature: _		Date:
PLEASE DO NOT WRITE BELOW THIS	LINE.	
MSSO OFFICIAL USE ONLY		
60D5		
CODE:		
PLACE: $\Box 1^{st} \Box 2^{nd} \Box 3^{rd}$		
Email entry to: Lisa Rivard <u>Subject</u> : MSSO Elementary Essay <u>Irivard@misd.net</u>	Email entry to: Liz Lietz <u>Subject</u> : MSSO Intermediate Essay <u>elietz@misd.net</u>	Email entry to: Crosby Washburne <u>Subject</u> : MSSO Senior Essay crosbybw3@gmail.com

## THEME GRAPHIC DESIGN

#### Division: Intermediate/Senior (one division: Grades 6-12)

- Each student will submit an **ORIGINAL** graphic design representative of the current theme.
- Entries must be 4" X 6", including any borders. The design must be on a white background and done in black (felt tip pen or fine tip marker recommended). **Pencil, ballpoint pen, or computer-generated entries will not be accepted.** The design must also include the initials MSSO and the year.
- Each school may submit three entries per school. **NOTE**: Only one Gold, one Silver, and one Bronze medal will be awarded in this COMBINED division event.
- All designs become property of MSSO and may be used for further educational purposes and imposed on merchandise.

#### **REQUIREMENTS:**

- 1. Each entry must have the completed form found on the following page stapled to the back of the entry.
- 2. Entries must be postmarked on or before the Olympiad deadline.
- 3. Entries must be an original graphic design (4" X 6" including any borders) and completed in only black and white. The design must include the words: Michigan Social Studies Olympiad or the abbreviation MSSO and the year.
- 4. Entries will be judged on:
  - o Appropriate use of theme
  - o Quality of design
  - Creativity
- 5. Reasons for disqualification include:
  - o Entries created by more than one individual
  - o Computer generated entries
  - o Entries traced or copied from another artist's work

Submit entry to:


Theme Graphic Design C/O David Hornak 5780 West Holt Road Holt, Michigan 48842

# THEME GRAPHIC DESIGN - ENTRY FORM

Teacher or Contact person only must complete ALL PARTS of this form. PRINT OR TYPE ONLY. Complete both Information Cards one for each student. THEME GRAPHIC DESIGN ONLY: Do NOT glue or tape. Use a staple to attach form to the design.

## INFORMATION CARD:

Student Name:		Age:	Grade Level:
Home Address:	City:		State: MI Zip Code:
Name of School:		nool District	
School Address:	City:		State: MI Zip Code:
Coach Name:	Phone:		E-mail:
I understand entries become prop on merchandise.	erty of MSSO and may be used	d for further e	educational purposes or imposed
Student Signature:		Da	te:
Coach Signature:		Da	te:
INFORMATION CARD:			
Student Name:		Age:	Grade Level:
Home Address:	City:		State: MI Zip Code:
Name of School:	Scł	nool District	
School Address:	City:		State: MI Zip Code:
Coach Name:	Phone:		E-mail:
I understand entries become prop on merchandise.	erty of MSSO and may be used	d for further e	educational purposes or imposed
Student Signature:		Da	te:
Coach Signature:		Da	te:
	Submit entry to: Theme Graphic De C/O David Hornak 5780 West Holt Ro Holt, Michigan 488	ad	



# <u>SOCIAL STUDIES QUIZ BOWL</u> - May 9, 2020 (Macomb ISD)

All Divisions

Please read carefully to be ready for 2020!

Quiz Bowl Coordinator Jeffery Lopo jeffery.lopo@uticak12.org

**Entry Form** – All Quiz Bowl coaches must complete the Entry Form on the following page, scan it, and email it to <u>jeffery.lopo@uticak12.org</u> by the Event Selection deadline (March 21, 2020). If there are any changes to your team roster after submitted, please print and bring an updated form to the Olympiad and turn in to QB Coordinator when you check in prior to the Quiz Bowl.

**Check-In** – There is no orientation meeting. However, please plan to arrive at the Macomb ISD (44001 Garfield Rd., Clinton Two) and check in with the QB coordinator 30 minutes prior to your division start time.

#### **Guidelines and Updates**

- 1. Schools may only enter ONE team for each Quiz Bowl division.
- 2. Quiz Bowl teams may have from 2 to 10 members. (Substitutions and rotating players during and between games will be allowed if done according to new rules. See game format below.)
- 3. Homeschool students are eligible to register for Olympiad and sign up for Quiz Bowl, but must compete on a team of 2-10 students. Eligible team members include other homeschool students, peers from one non-public school, or peers attending the school within the homeschool student's assigned neighborhood public school. Teams may not be comprised of students from multiple schools. For clarification or questions, email Olympiad@mcssmi.org.
- 4. Quiz Bowl participants may not compete in other on-site events.
- 5. Each team is encouraged to bring an electronic lockout system to the event as a back-up
- 6. New: Coaches are not required to bring a volunteer. We are planning to provide enough official MSSO readers/moderators for Quiz Bowl. However, if coaches have a colleague interested in volunteering to help with Quiz Bowl, please submit their name on the Information Form. Parents **CANNOT** be volunteers. Your school's volunteer should be an educator (preferably with a social studies background). If needed, volunteers will be contacted in advance of Olympiad.
- 7. <u>Coaches</u>: You are responsible for getting these rules to your students (and parents and volunteers) before competition and making sure they have read and understand them.
- 8. <u>Drops/cancellations</u>: <u>If your team CANNOT make it</u> on the day of the tournament, we need to know ahead of time (even if it is the night before). Teams can have anywhere from 2 to 10 players so even if most of your team can't attend, the few kids you still have can compete. Understand that no-shows or drops the day of the event will delay the event for all the other schools involved. Drops/cancellations should be emailed to Quiz Bowl Coordinator Jeff Lopo by 5 p.m. the day before the event at: jeffery.lopo@uticak12.org

# <u>QUIZ BOWL – ENTRY FORM</u>

Please complete ALL PARTS of this form and email the scanned form to <u>jeffery.lopo@uticak12.org</u> by the Event Selection deadline (March 21, 2020). Please PRINT OR TYPE ONLY.

### ENTRY INFORMATION

Please check the division you ar	e entering: 🗆 Elementary,	🗆 Intermediate, 🛛 🗆 Senior
Quiz Bowl Coach:	Email:	
School Name:		
School Address:		
City:	State: M	/II Zip:
School District:		
Team Roster (List student name	s)	
1		
2	7.	
3		
4	9.	
5	10.	
currently enrolled at	-	dents on this team roster are all (school name). Date:
PLEASE DO NOT WRITE BELOW	THIS LINE.	
MSSO OFFICIAL USE ONLY		
PLACE: $\Box 1^{st}$ $\Box 2^{nd}$	🗆 3 <sup>rd</sup> 🛛 Hono	rable Mention
	Submit entry to: jeffery.lopo@uticak12.	org

## Division Categories

### Elementary (Grades 3 – 5)

- Early American History to 1800
- U.S. Geography
- Michigan Studies
- Events in Your Lifetime

### **Game Format**

### <u>Intermediate (Grades 6 – 8)</u>

- U.S. History: 1792 1877
- World Geography
- World History to 300 CE
- Events in Your Lifetime

### <u>Senior (Grades 9 – 12)</u>

- U.S. History: 1870 present
- World History & Geography
- Civics/Government
- Economics
- Events in Your Lifetime
- 1. Check-in time at Macomb ISD by Division: 7:30am Elementary, 10:00am Intermediate, 1:00pm Senior
- Each school can only enter <u>1 team per division</u> (elementary, intermediate, and senior). The team can have anywhere from <u>2 to 10 members</u>.

\*To keep each division an even number of teams, a second team MIGHT be able to be added based on available space. *After the registration deadline, we will contact coaches if we need an additional team. Schools will be offered the opportunity to add a team based on the date of their Olympiad Registration (i.e. the first school to register for Olympiad will be the first offered the chance to add a second Quiz Bowl team).* 

 Game competition is between two teams (2-10 players). 5 players will compete at any given time. Each team should designate a team captain and co-captain. The captain sits in the middle of the five players in the round. (In later rules where it says "sitting captain" it is referring to which ever captain is seated at the buzzers at the time.)

#### 4. Schools may only substitute players at two specific times during the game:

- a) at halftime (between the 2 halves)
- b) during the one Time Out allotted per team, per game.
- 5. Time Outs may only be called by the team's coach and must be done before the reader has begun reading the next question. The time out should only last 90 seconds, long enough for the coach to switch players. As stated above each team only has 1 time out per game. ONLY THE TEAM THAT CALLED THE TIME OUT MAY SWITCH PLAYERS AT THAT POINT.
- 6. The game will consist of 2 halves with 10-12 questions per half for the Elementary Division and 15-20 questions per half for the Intermediate and Senior Divisions. There will be an even number of questions from each category in each half. Question difficulty may vary throughout each half. Teams will NOT choose point values or subjects from a "Jeopardy" like grid.
- 7. Players on either team may buzz in any time during the reading of the question to answer. If the first team buzzes in and gets the answer wrong, the moderator/reader will repeat the full question and members of the other team are given the opportunity to discuss the question for up to 10 seconds. After discussion, the answer must be given by the sitting captain of that team.

### Scoring

- 1. Each question is worth 10 points, regardless of the questions perceived or actual difficulty.
- 2. Each coach MUST keep track of the game score. At the half and at the end of the game the reader will ask if the coaches agree on the score of the game.
- 3. The reader/moderator should mark next to each question which team got the question right with an abbreviated form of the school's name (ex: Lincoln High School = LHS). If neither team answers correctly the reader should draw a line through the number of the question.
- 4. If the two coaches cannot agree on the score, the reader/moderator will tally up the score marks made on the questions to determine the score. The reader/moderator's score is final.
- 5. At the end of the game the reader/moderator will ask the coaches for the final score. The final total per team will be put on a scoring slip and the captain of the winning team needs to sign the slip.
- 6. <u>Tie Breakers</u>: In the case of a tie between teams at the end of a round the reader/moderator will read questions off a sheet of tie breaker/substitute questions.
  - a. There are no substitutions allowed at the end of the game. The tie breakers must be answered by players in the game when the round ended.
  - b. Any of the sitting players from either team may buzz in.
  - c. Students CANNOT confer on the questions.
  - d. Each question is still worth 10 points and should be added to the final score.
  - e. The first team to get 2 correct answers wins.
  - f. There are no tiebreakers in the Prelim rounds.

### **Tournament Format**

- 1. There will be 2 preliminary rounds to determine who goes on to the quarterfinals. The first round, your team will be randomly placed against another team. For the second round, your team will face a team that had a similar score in the first preliminary round.
- 2. The 8 teams with the highest total scores from rounds 1 and 2 combined will move on to the quarterfinals of a single elimination tournament.
- 3. If two teams are tied going into quarterfinals (i.e. the 8<sup>th</sup> and 9<sup>th</sup> seed have the same point totals from games 1 and 2) the tie will be broken in the same way a tie is broken in the rounds (see point number 6 under "scoring").
- 4. 3<sup>rd</sup> place in each division will be determined by a game between the two teams eliminated in the semifinal round.
- 5. The final round will determine  $1^{st}$  and  $2^{nd}$  place in each division.

### **Challenges to Questions in Rounds**

- A Challenges to answers as WRITTEN/ACCEPTED:
  - 1. The **coach or sitting captain** in the round may challenge answers to questions.
  - 2. None of the other players in the round may voice an objection to the reader, although they can notify the captain that they believe a question should be challenged.
  - 3. No objections from the audience will be honored or acknowledged. Team members in the audience and other general audience members (parents, other adults, and other teachers included) are <u>NOT</u> allowed to challenge questions or aide in the determination of a "correct" answer. *Involvement by the audience/team members will automatically result in the forfeiture of the challenge*. Coaches, please be sure parents understand this important rule.
  - 4. For the sake of time, challenges may occur only at the conclusion of a half and **ONLY for that half that** was just completed.
  - 5. Use of smart phones or tablets to challenge or debate questions and answers is prohibited.
  - 6. An answer may be judged correct if it is analogous to the answer on the answer key. Phrases in parenthesis like "also accept the following," "do not accept the following," and/or "prompt on" a given word, will be added to reader/moderators' question and answer sheet.
  - 7. <u>The reader/moderator has the final decision on what answer will be accepted or not</u>. The reader/moderator **shall not** defer challenges until the end of the round (i.e. say that "we'll see if the points for the contested question make a difference").
  - 8. Protests for the second half must be lodged before the winning captain signs the score slip and the game is made official. It is my hope that most contested issues can be discussed between the two coaches (not captains) and the reader/moderator and a fair decision can be reached. This should be an enjoyable, fair and efficient competition, not one where adults and/or students quibble over or search for subtle technicalities to argue for a win.
- **B** Challenges to answers as STATED:
  - If a student answers a question, the moderator/reader asks them to repeat their answer and they change it, the answer should not be accepted. If the reader does not catch this error, the **team's coach** or the sitting captain in the round may make the reader aware of the change in answer. The hope is that students will be honorable enough not to change and answer in the first place.
  - 2. It is up to the reader/moderator if a mispronounced answer will be accepted or not based on whether or not they believe the student knows who or what they are referring to. Clearly, horribly mispronounced answers should not be accepted, but again, this is up to the reader/moderator. \*For either of the above mentioned challenges, the reader/moderator may choose to throw out the challenged question and read a replacement question for both teams to answer.

### **Tips/Suggestions**

- 1. Assign a topic from the categories to team members to study.
- 2. Have one "expert" for each category in at a given time. Since each half will have an equal distribution of questions from each category you should have at least one player who knows a lot about one of each of the subjects. This may also determine your substitutions (i.e. it doesn't help your team if you pull the only kid that knows economics and replace him/her with someone only knowledgeable in world history).